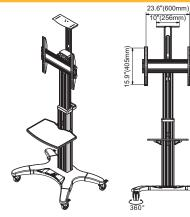


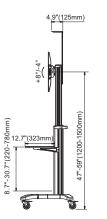




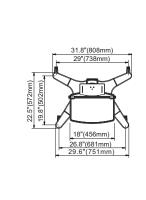
	kg		Y	ų		
TV size	Max load	VESA pattern	Tilt angles	Swivel angles	Height adjustment	Materials used
32"-60"	801bc(36.4kg)	200*200-600*400mm	10°/_/°	0.0	47"-59"(1200-1500mm)	Alu allov

LINE DIMENSIONS





1



CLICK | www.nbavmount.com